

DIRECTOR'S REPORT

February 17, 2021





CONTENTS*

Metrics by Function:

 Director's Message 	3
Customer Care	4
 Field Services 	7
 Finance 	12
 Legal Services 	15
 Investigations 	17
 Human Resources 	19
Public Affairs	22
 Information Technology 	26

Director's Report: February 17, 2021 2 detroitmi.gov/dwsd

DIRECTOR'S MESSAGE TO THE BOARD



Each year, the Michigan Department of Environment, Great Lakes and Energy (EGLE), in cooperation with the Michigan Section of the American Water Works Association (M-AWWA), presents the Edward Dunbar Rich Service Award to employees with 25 years of meritorious and faithful service in the waterworks industry in Michigan.

We are very proud of the individuals who are being presented with the service award this year.

Marian A. King-Bell	31 years
Lamar Stoudemire	31 years
Tory D. Thompkins	31 years
Ronald Vaughn	31 years
Valerie Wilson	31 years
Michael Clinton	30 years
Dwayne Pittman	30 years
Gloria J. Richards	30 years
Radmila Schaefer	30 years
Douglas J. Aitchison	29 years
Isaiah Dunlap	29 years
Mohamad Farhat	29 years
Mohamad Jaber	29 years
Parvez S. Jafri	29 years
Tracey Simmons	29 years
Michelle Washington-Williams	29 years
Kim Wilson	29 years
Syed Ali	28 years
Larry Witt	28 years
Marilyn King	27 years
Maher M. Abbasi	26 years

Stephanie A. Hogue	26 years
Eugene Martin	26 years
Kenneth Miller, Jr.	26 years
Curlisa Watson	26 years
John D. Ambrus	25 years
Pei M. Boayue	25 years
Anthony K. Burton Sr.	25 years
Winston L. Flennoy, II	25 years
Dworlett C. Garner	25 years
Andreia Johnson	25 years
Sharon Mckinnon	25 years
Silas Moore	25 years
Darryl A. Robinson	25 years
Gregory Ward, Sr.	25 years
Thomas D. Warren	25 years

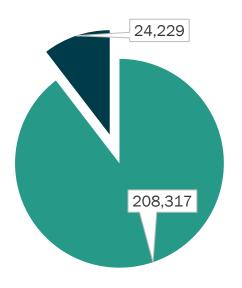


Customer Care

CUSTOMER CARE: Number of Active Accounts

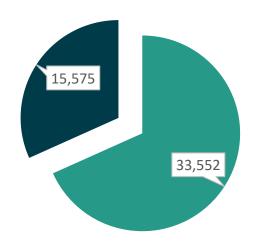


Active Residential Accounts



■ Water/Sewerage/Drainage ■ Drainage Only (no water service)

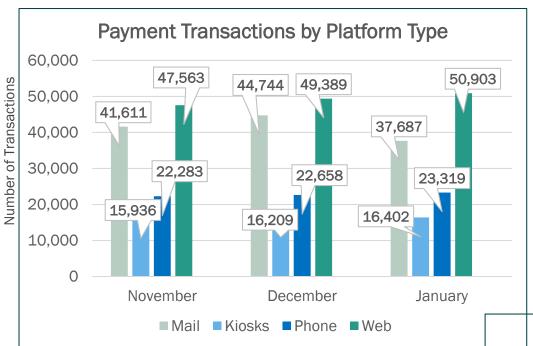
Active Non-Residential Accounts



■ Water/Sewerage/Drainage ■ Drainage Only (no water service)

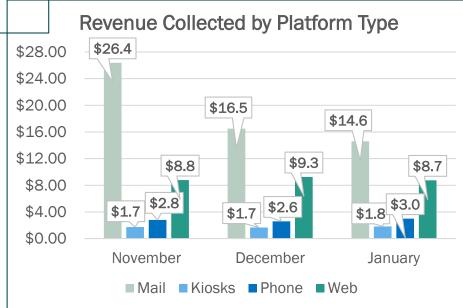
Vacant parcels, parking lots and other properties with no need for water service, receive stormwater charges only (drainage).

CUSTOMER CARE: Transactions





DWSD continues to adapt during the COVID-19 Pandemic and is offering more services remotely, including contact via email at mydwsd@detroitmi.gov. DWSD is also communicating the convenient, safe ways to pay and how customers can access their account(s).



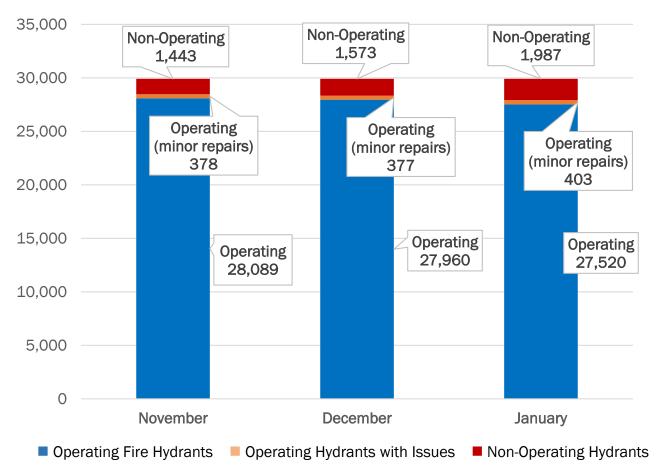
Millions of Dollars



Field Services

FIELD SERVICES: Fire Hydrant Maintenance





DWSD prioritizes fire hydrant maintenance as a key component of providing essential and exceptional service delivery led by the Maintenance & Repair Service Line in our Operations Group. During the Fall season and into December, the number of hydrants needing repair typically increases significantly as the Detroit Fire Department staff do annual hydrant inspections.



FIELD SERVICES: Running Water





DWSD Operations continues to prioritize work orders based on level of impact, including number of customers affected, with water main repairs, street flooding and water-in-basement complaints taking priority.

FIELD SERVICES: Water Main Breaks

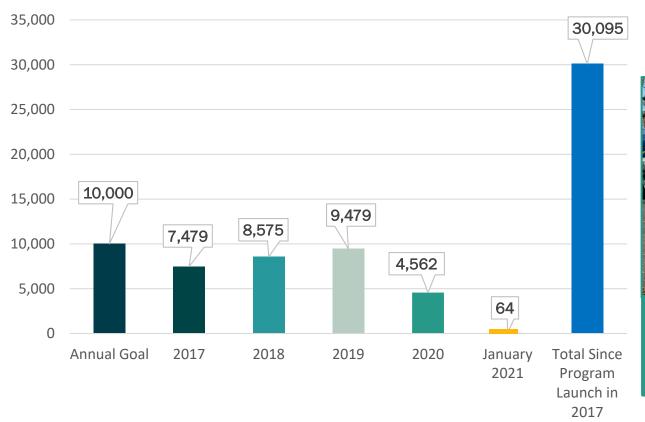




DWSD Operations continues to prioritize work orders based on level of impact, including number of customers affected, with water main repairs, street flooding and water-in-basement complaints taking priority.

FIELD SERVICES: Catch Basin Inspection & Cleaning







DWSD held a media event on Nov. 10 with Deputy Director & Chief Engineer Palencia Mobley, P.E. and sewer section team leaders to commemorate the 30,000th catch basin cleaned.

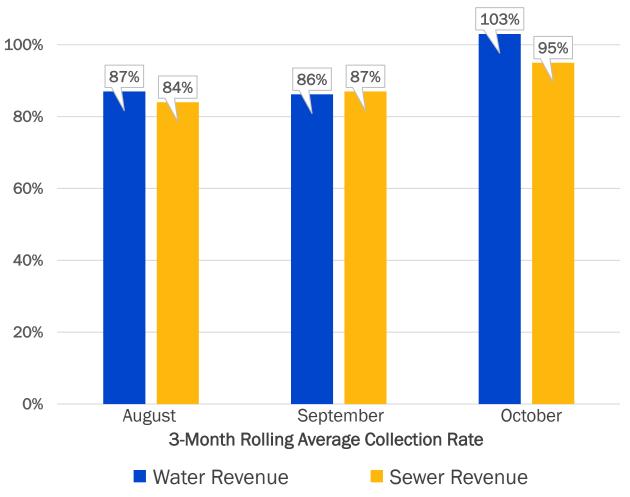
The catch basin inspection and cleaning program launched in 2017. DWSD crews have touched more than 30,000 of the estimated 90,000 catch basins, including tracking them through a mapping app for asset inventory. The 30,000 goal was achieved in the three-year commitment as announced by DWSD and Mayor Duggan in 2017.



Finance

FINANCE: Bill Collection Rate

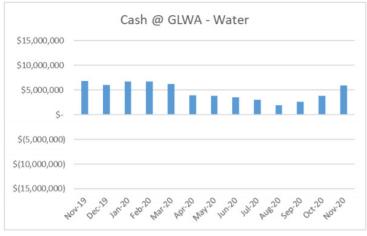




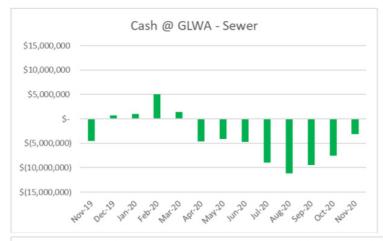
The Finance data is provided based on the most recent month reported to the Finance Committee of the Board of Water Commissioners.

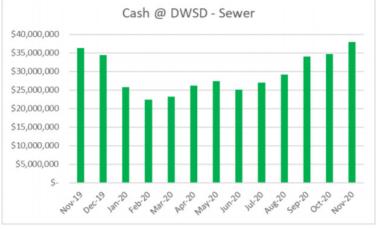
FINANCE: Cash Balance











The Finance data is provided based on the most recent month reported to the Finance Committee of the Board of Water Commissioners.



Legal Services

LEGAL: Claims, Hearings and Cases

21

Cases handled by in-house staff

R

Cases handled by outside counsel

1

Lawsuits dismissed

h

Lawsuits dismissed in FY2020

Dispute hearings*

Number of cases DWSD prevailed*

lacksquare

Number of accounts given adjustments*

*No hearings were held in January 2021



N/A

Property damage claims

N/A

Amount in property damage claims

N/A

Amount of total claims recommended to be paid

DWSD uses a mix of in-house and contracted legal counsel to handle damage claims, civil action for commercial delinquencies and lawsuits filed against the department.



Investigations

INVESTIGATIONS: Results

435

Parcels investigated for delinquency, possible meter tampering and no meter since July 1, 2020



Money Owed to DWSD identified by Investigators

\$1,498,127

Total since July 1, 2020

\$221,118

Back billed

\$849,391

Future owed in 12 months

\$427,618

Water loss



Revenue Identified Since Investigation Unit Began

\$14,631,146


Total since August 14, 2017

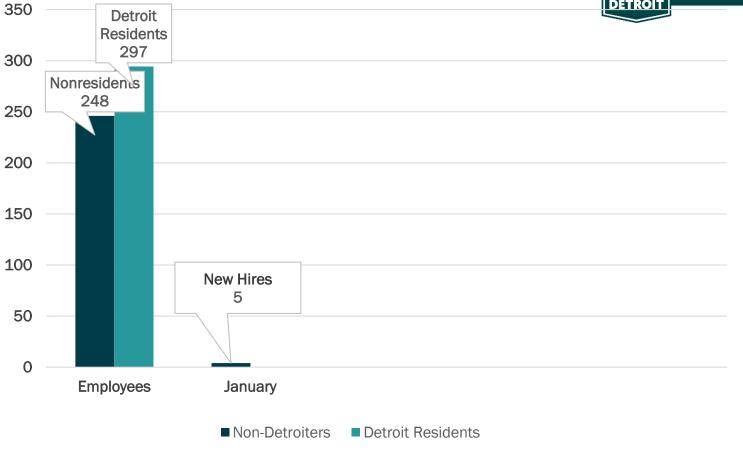
Since August 2017, the unit, in collaboration with customer service/billing, has identified more than \$14 million in services owed by primarily commercial customers. They uncover severe delinquencies, non-working meters, unauthorized use of fire hydrants, meter tampering, or connected to the city's water main without a meter and/or permit. The unit works closely with the Finance/Collections and Legal Groups.



Human Resources

HUMAN RESOURCES: Detroit Residents and Hiring



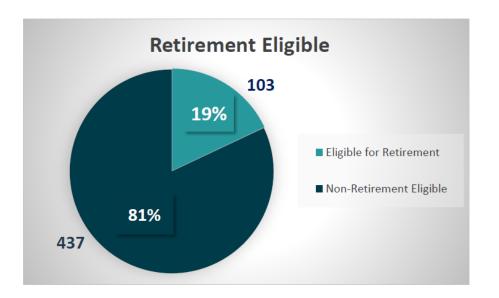


Fifty-four percent of the DWSD workforce lives in Detroit.*

*DWSD and the City of Detroit do not require residency to be employed, per Michigan law.

HUMAN RESOURCES: Retirement Eligible





Retirement Criteria	Total
30 YOS/Any Age (Legacy and Hybrid)	56
10 YOS/60 years old (Legacy)	47
10 YOS/62 years old (Hybrid)	0
8 YOS/65 years old (Legacy)	0
TOTAL	103

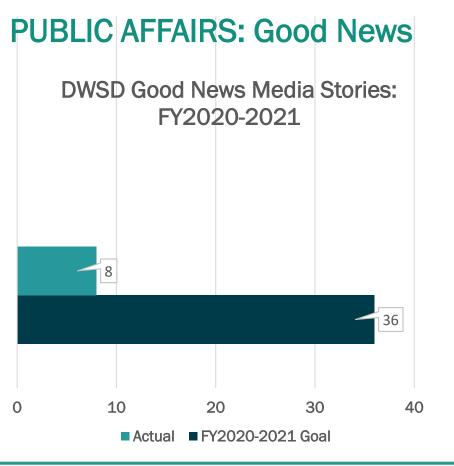
LEGACY = HIRED BEFORE 2014

HYBRID = HIRED AFTER JANUARY 1, 2014

With a current population of **540** employees, there are **103** DWSD employees eligible for retirement.



Public Affairs





Detroit Water And Sewerage Reports Total Water Sampling Remains Under Action Level

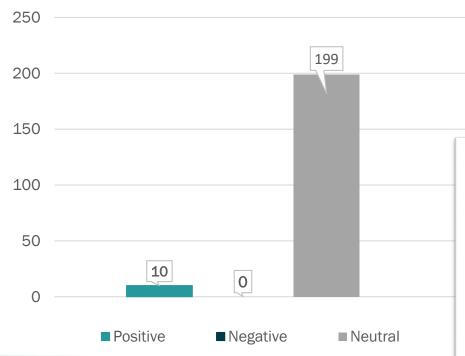
CONCERNED ABOUT LEAD IN YOUR DRINKING WATER? Sources of **LEAD** in Drinking Water **Charles H. Wright Museum's green project** helps Detroit's stormwater drainage problems TWEET **f** SHARE **in** SHARE ☑ EMAIL

This month, the team garnered 2 positive pitched news stories. The first story was highlighting the partnership between DWSD and the Charles H. Wright Museum's green stormwater project. The second story was regarding DWSD's lead and copper results. For the second year, DWSD's total water sampling was under the action level.

PLEASE NOTE: For this metric, news stories are only counted once per topic, not by the number of media outlets picking up the story.

PUBLIC AFFAIRS: Positive vs. Negative News Stories

DWSD News Coverage: January 1 – January 31, 2020



In January, the DWSD Public Affairs team saw a total of 209 media stories. The majority of the neutral stories were focused on former Governor Rick Snyder and the charges that were filed against him of willful neglect of duty in connection with the Flint Water Crisis. DWSD was mentioned as Flint's original water provider. The other neutral story was regarding Anthony Adams announcing his run for mayor. Adams was once the interim DWSD Director.



A look at the evidence collected against Gov. Snyder in the Flint water crisis

There is email evidence of Snyder allegedly being warned about danger



PLEASE NOTE: For this metric, each story/interview published or aired is counted.

Water & Sewerage Department

PUBLIC AFFAIRS: Social Media Activity



20

New Facebook Followers

8,596

Total Followers on Facebook

18,788

Engagement on Facebook



12

New Twitter Followers

1,734

Total Followers on Twitter

7-5

Engagement on Twitter



8

New Instagram Followers

1,509

Total Followers on Instagram

43

Engagement on Instagram



The DWSD Public Affairs team gained **40** new followers on social media in January 2021, bringing the total number of followers to **11,839**. In addition to the metrics above, Facebook saw a total of **1.9K** impressions and **11,583** link clicks for the month. The top performing Facebook post was on January **11** when DWSD highlighted the great work that DWSD can continue if customers pay their water bill. The post had **1,216** total engagements and **10** reactions. January **27** was the top performing Twitter post about DWSD's water quality results. The top performing Instagram post was on January **18** celebrating the life and legacy of Dr. Martin Luther King, Jr.



Information Technology

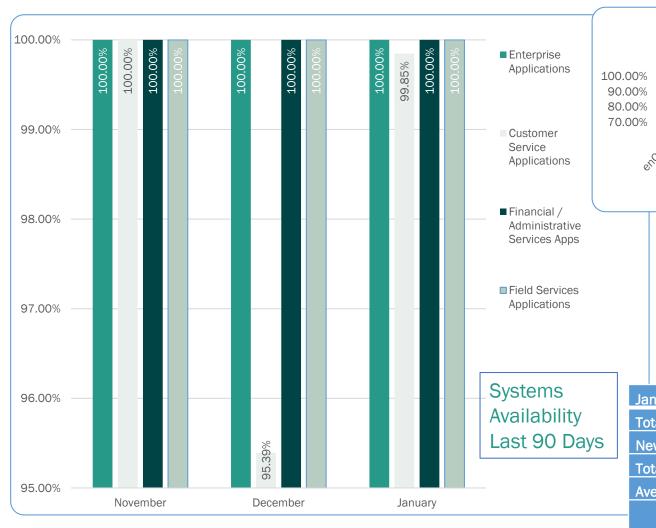
TECHNOLOGY: Top Ten Projects Scorecard



Exec. Priority Score	Sorted by Adjusted Priority Score	РМ		Revised Target Date	Status/ Issues	Current Phase
000.0	Contour by Augustica Thomas Coord			Dato	, in the second	Carrent Hase
1	Customer Service-2:enQuesta 6.0 Upgrade	E Taiariol	\$ 1,400,000	5/1/2022	All BPAs have been signed. Moving to Phase #2, Install and Configuration of EnQuesta v6	Active Design
2	Operations (M&R, MTR OPS,Fleet)-1:CityWorks	C Penoza	\$ 970.000	6/30/2021	Facilities Maintenance Go-Live is scheduled for March 1st, 2021	Active Implementation
3			\$ 800.000	, ,	Project Phase #1 Go Live is Scheduled for the evening of Feb 18 th , 2021	
3	Customer Service-1:IVR / Call Center Replacement	G Burrell	\$ 800,000	4/1/2021	2021	Active Implementation
4	Administrative and Compliance-1:GLWA Separation - Network (Not WiFi)	R Burke	\$ 1,000,000	3/31/2021	Hardware 95% complete, Deployment delayed due to COVID-19 team	Active Implementation
5	Administrative and Compliance-2:GLWA Separation - Computers / Active Directory	R Burke	\$ 300,000	3/31/2021	Project 70% Complete. Deployment delayed due to COVID-19 team	Active Design
6	Customer Service-7:enQuestaLink (ServiceLink	C Penoza	\$ 500.000		BOWC Approved Jan 28th, 2021. Preparing for Kickoff	Active Design
7		C Penoza	\$ 300,000	2, 2 2, 2	Current process is meeting business needs. Restart of implementation being reviewed for Q1 2021	Active Implementation
8	Office of CFO-1: Oracle Supply Chain	C. Penoza	\$ 1.434.657	, ,	Pre-Procurement Phase. New Quotes obtained, beginning contract negotiations	Pre-Procurement
9		G Burrell	\$ 300.000		System is up and running. User Training and Communication Plans are actively being implemented.	Active Implementation
10	Operations (M&R, MTR OPS,Fleet)-3:GPS/AVL For	C Penoza		3, 2 2,	IT Work Complete. Vehicle Installation is on-going.	Active Implementation

TECHNOLOGY: Application Availability







99.9% = TARGET

SYSTEMS AVAILABILITY

January 2021 Cherwell Stats	Totals
Total Tickets	583
New Tickets Received	411
Total Tickets Resolved	427
Average Time to Resolve in Days	23
_	
Total Tickets Resolved within SLA	302
Total Tickets Resolved not in SLA	125